Autonics 20220405

Ø 22/25 mm Pilot Lights



L2RR Series

CATALOG

For your safety, read and follow the considerations written in the instruction manual, other manuals and Autonics website.

The specifications, dimensions, etc. are subject to change without notice for product improvement. Some Models may be discontinued without notice.

Features

- · High luminance LED
- · Available in various colors
- · Long-lasting durability

Safety Considerations

- Observe all 'Safety Considerations' for safe and proper operation to avoid hazards.
- ▲ symbol indicates caution due to special circumstances in which hazards may occur.

⚠ Warning Failure to follow instructions may result in serious injury or death.

- 01. Fail-safe device must be installed when using the unit with machinery that may cause serious injury or substantial economic loss. (e.g. nuclear power control, medical equipment, ships, vehicles, railways, aircraft, combustion apparatus, safety equipment, crime / disaster prevention devices, etc.) Failure to follow this instruction may result in personal injury, economic loss or
- 02. Do not use the unit in the place where flammable / explosive / corrosive gas, high humidity, direct sunlight, radiant heat, vibration, impact, or salinity may be present.
 - Failure to follow this instruction may result in explosion or fire
- 03. Install on a device panel to use.
 - Failure to follow this instruction may result in fire or electric shock.
- 04. Do not connect, repair, or inspect the unit while connected to a power
 - Failure to follow this instruction may result in fire or electric shock

05. Do not disassemble or modify the unit.Failure to follow this instruction may result in fire or electric shock.

▲ Caution Failure to follow instructions may result in injury or product damage.

01. This unit shall not be used outdoors.

Failure to follow this instruction may result in shortening the life cycle of the product or electric shock.

02. Use the unit within the rated specifications. Failure to follow this instruction may result in fire or product damage.

03. Do not use the load beyond rated switching capacity contact. Failure to follow this instruction may result in fire, relay broken, contact melt, insulation failure or contact failure

04. For wiring the product, do not pull the wiring excessively or apply excessive

Failure to follow this instruction may result in product damage or malfunction.

- 05. Use dry cloth to clean the unit, and do not use water or organic solvent. Failure to follow this instruction may result in fire or electric shock
- 06. Keep the product away from metal chip, dust, and wire residue which from flowing into the unit.

Failure to follow this instruction may result in fire or product damage.

Specifications

Series	L2RR Series			
Installation	Extended			
Shock	$300 \text{ m/s}^2 (\approx 30 \text{ G})$ in each X, Y, Z direction for 3 times			
Shock (malfunction)	$100 \text{ m/s}^2 (\approx 10 \text{ G})$ in each X, Y, Z direction for 3 times			
Vibration	1.5 mm amplitude at frequency of 10 to 55 Hz (for 1 min) in each X, Z direction for 2 hours			
Vibration (malfunction)	$1.5\mathrm{mm}$ amplitude at frequency of 10 to 55Hz (for 1 min) in each X, Y, Z direction for 10 minutes			
Ambient temperature	-15 to 55 °C, storage: -25 to 65 °C (no freezing or condensation)			
Ambient humidity	35 to 85 %RH, storage : 35 to 85 %RH (no freezing or condensation)			
Protection structure	Light unit: IP52 (IEC standard)			
Approval	CE JHI 20 ZFC 3			
Light unit weight	≈ 15.5 g			
Housing weight	≈7g			

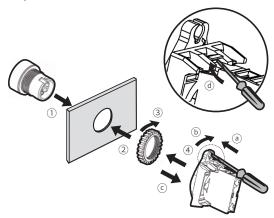
LED blocks	
Rated voltage	AC/DC voltage type: 12-24 VAC∼ 50/60 Hz, 12-24 VDC≕ AC voltage type: 110-220 VAC∼ 50/60 Hz
Current consumption	≤ 20 mA
Approval	C € c %2. us ERI
Weight	AC/DC voltage type: ≈ 11 g, AC voltage type: ≈ 12 g

Sold Separately

- Let blocks (SA -L)
 Locking handle (SA -LH)
 Switch washer (SA-SW)

Assembly / Disassembly

- Assembly order: $\textcircled{1} \rightarrow \textcircled{2} \rightarrow \textcircled{3} \rightarrow \textcircled{4}$ Disassembly order: $\textcircled{a} \rightarrow \textcircled{b} \rightarrow \textcircled{c} \rightarrow \textcircled{d}$



Control Switches	Panel thickness	Tightening torque	
Ø 22/25/30 mm	Max. 6 mm	≤ 1.47 N·m	

Ordering Information

This is only for reference. For selecting the specified Model, follow the Autonics website.

Model is based on light unit+block combination. Light units or blocks are sold separately. In case of block, refer to control switch accessories.

L2RR	0	-	L	2	8	4	6
Light unit					Bl	ock	

① Letter marking (flat round /square) ② LED block

No mark: Lamp (light unit + singular type $\,$ D: 1 AC/DC voltage type $\,$ block)

L: 1 AC voltage type

No mark: None (light unit + modular type

block)

U: None (light unit) $^{01)}$

2 Head type

6 Block

1: Extended dome 2: Extended horn

No mark: Singular type M: Modular type

3: Extended flat round 4: Extended flat square

Head color

R: Red B: Blue

G: Green

Y: Yellow

W: White

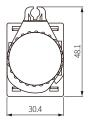
01) Only available for light unit. Select the block separately.

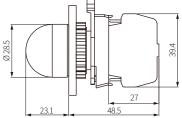
Madal	Contact block		LED block		
Model	A contact B contact		AC/DC voltage	AC voltage	
L2RR-L1□D(M)			1	-	
L2RR-L1□L(M)]		-	1	
L2RR-L2□D(M)			1	-	
L2RR-L2□L(M)			-	1	
L2RR-L3□D(M)]-	-	1	-	
L2RR-L3□L(M)			-	1	
L2RR-L4□D(M)]		1	-	
L2RR-L4□L(M)			-	1	

Dimensions

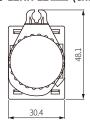
- Unit: mm, For the detailed drawings, follow the Autonics website.
- Panel thickness: ≤ 6 mm

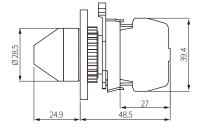
■ L2RR-L1 (extended dome head, singular type block)



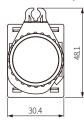


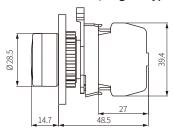
■ L2RR-L2 (extended horn head, singular type block)



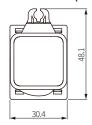


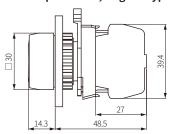
■ L2RR-L3 (extended flat round head, singular type block)





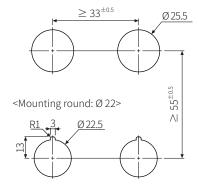
■ L2RR-L4 (extended flat square head, singular type block)



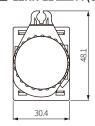


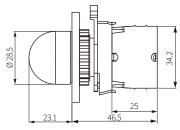
■ Panel cut-out

<Mounting round: Ø 25>

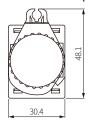


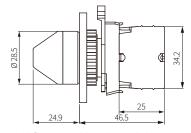
■ L2RR-L1 M (extended dome head, modular type block)



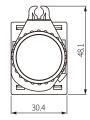


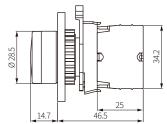
■ L2RR-L2 M (extended horn head, modular type block)





■ L2RR-L3 M (extended flat round head, modular type block)





■ L2RR-L4 M (extended flat square head, modular type block)



